

McClean Lake Environmental Monitoring

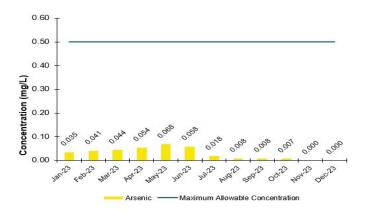
Quarter Four - 2023

Orano Canada's network of policies, procedures and monitoring programs ensures that emissions from mining and processing remain as low as reasonably achievable.

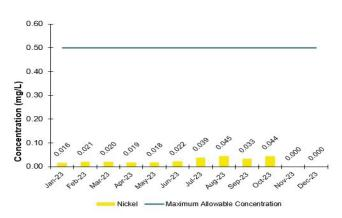
The graphs below show the differences between the regulatory limits and the sampling results from water released to the environment from the water treatment plant at the McClean Lake Operation for the past 12 months. The bars at the bottom of each graph show the concentrations of elements in water from our water treatment plant. The lines across the top show the regulatory limits. The graphs indicate that concentrations of elements in our treated effluent are well below regulatory limits.

Please note that no values are presented for November and December 2023 as the JEB Water Treatment Plant has been temporarily shut down since October 2023 for a thorough cleaning and servicing of the facility.

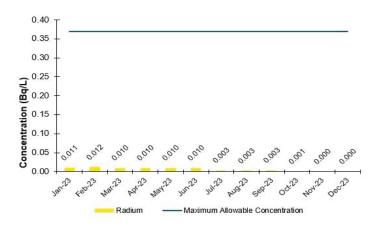
> Arsenic in Treated Effluent



Nickel in Treated Effluent



> Radium in Treated Effluent



> Uranium in Treated Effluent

